

Agilent AEAS-72AC-xxxxB Absolute Encoder Data Sheet



Description

The AEAS-72AC-xxxxB absolute encoder is a feedback device that has the capability to generate a unique binary 'word' for each encoder shaft position. The AEAS-72AC-xxxxB also has the unique feature of being able to provide positional information upon power up without the need for codewheel movement, unlike incremental encoders, which need codewheel movement to provide positional information.

Each absolute encoder from the AEAS-72AC-xxxxB consists of a lensed LED (Light Emitting Diode)

source, an integrated circuit with detectors and output circuitry, and a special multi-track glass codewheel that rotates between the emitter and detector IC. These 3 main components are contained within a strong metal housing fitted with bearings to produce an IP rated encoder capable of working in very wet and dusty conditions. Models with IP65 ratings have sealed bearings.

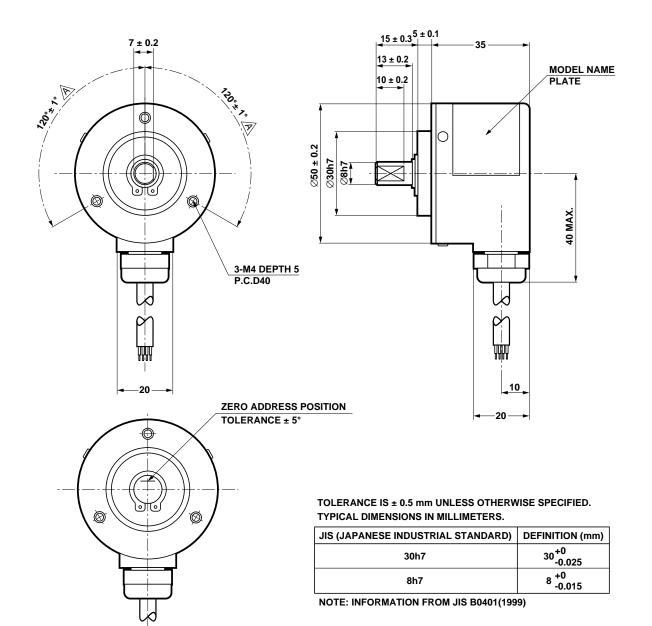
Features

- Gray or binary code options
- High or low power source options
- IP 65 rating
- 50 mm package diameter
- 8 bits and 10 bits resolution
- 8 mm shaft diameter
- The package comes with 2 m long cable

Applications

- Tool changers and axis control for machine tools
- Robotics
- Telescopes and antennas
- Rotary and X Y positioning tables
- Medical scanners

Package Dimensions



	CONNECTIONS			
Agilent Technologies	RED +*	-	BLU	24
:	BLK 0\	/.COM	VLT	2 5
ABSOLUTE ENCODER	BRN	20	GRA	26
PART No: AEAS-72AC-XXXAB	ORN	21	WHT	27
SERIAL No: XX-XXX	YEL	2 ²	SHIELD	FG
MADE IN JAPAN	GRN	2 ³		

N	CONNECTIONS		
:: Agilent Technologies	RED +*~*V E	3LU 24	
!	BLK 0V.COM \	/LT 25	
ABSOLUTE ENCODER	BRN 20 C	GRA 26	
PART No: AEAS-72AC-XXXBB	ORN 21 V	NHT 2 ⁷	
SERIAL No: XX-XXX	YEL 22 F	PNK 28	
MADE IN JAPAN	GRN 23 S	SKY 29	
		SHIELD FG	

8 BIT SPEC 10 BIT SPEC

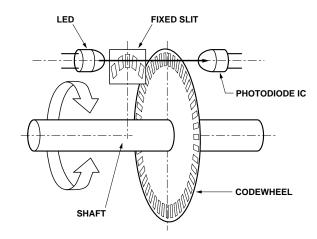
Theory of Operation

The AEAS-72AC-xxxxB is a singleturn, low-cost, and compact absolute encoder which uses optical technology to provide absolute positioning information.

The AEAS-72AC-xxxxB consists of a LED, Fixed Slit, Codewheel (Rotating Disc) and Photodiode IC. By using these four main components, the AEAS-72AC-xxxxB is able to produce signals in either binary or gray output form. These signals provide to the designer a unique code for each position that the codewheel is in.

As seen in the diagram, the encoder contains a single Light Emitting Diode (LED) as its light source.

The light is collimated into a parallel beam by means of a lens which is built into the LED housing. This parallel beam goes through the Fixed Slit that creates a certain light pattern, due to its pattern of slots, which will fall onto the code-wheel. The movement of the code-wheel between LED and Photo detector, causes the light pattern (from the Fixed Slit) to be further interrupted by the pattern of spaces and bars on the codewheel. This final light pattern from the codewheel is then detected by the Photodiode IC where its signals are fed through signal processing circuitry to produce 8 or 10 parallel signals in binary or gray output form.



Absolute Maximum Ratings

Storage Temperature	−30°C to 85°C
Operating Temperature	−10°C to 60°C
Supply Voltage	DC4.5 V to 13.2 V (for output mode = V) DC4.5 V to 13.2 V; DC10.8 V to 26.4 V (for output mode = C) DC10.8 V to 26.4 V (for output mode = P) (note: V _{CC} ripple at 3% p-p max.)
Humidity	RH85%
Degree of Protection	(IP65): Totally protected against dust and protected against low-pressure jets of water from all directions; limited ingress permitted.
Shock	980 m/s ² with 11ms at X, Y, Z directions

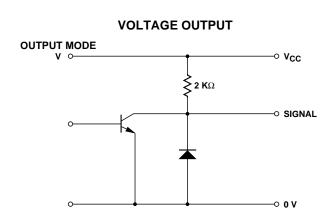
Electrical Characteristics (over recommended operating conditions. Typically at 25°C)

Parameter	Symbol	Maximum	Units
Current Consumption (without load)	Icc	100m (max.)	А
High Level Output Voltage	V _{OH}	V_{CC} - 1 V (for output mode = V)	V
Low Level Output Voltage	V _{OL}	0.5 or less (for output mode V, C)	V
Rise Time	t _r	2	μs
Fall Time	t _f	2	μs
Response Frequency	f	10K (for 8 bit resolution) 20K (for 10 bit resolution)	Hz
Angular Accuracy		$\pm0.700^\circ$ (max. for 8 bit resolution) $\pm0.175^\circ$ (max. for 10 bit resolution)	deg

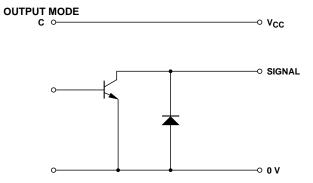
Mechanical Ratings

Parameter		Maximum	Units
Starting Torque		9.8×10^{-3} (max. at 25° C)	Nm
Angular Acceleration		1 × 10 ⁵	rad/s ²
Shaft Loading	Axial Thrust	49	N
	Radial	78.4	N
Moment of Inertia		30	g.cm ²
Speed		5000	RPM
Net-Weight (without c	able)	250	g
Vibration (in X, Y, Z dir	ections for 2 hrs.)	10 to 55	Hz/1.5 mm (p-p)

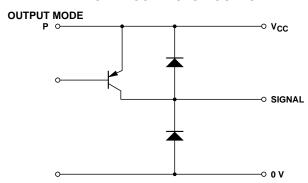
Electrical Interface



OPEN COLLECTOR OUTPUT



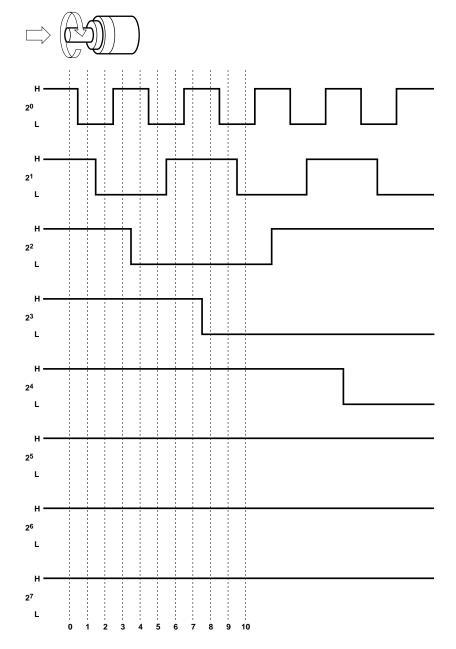
PNP OPEN COLLECTOR OUTPUT



Output Waveforms Definition

Signals are extracted by rotating the shaft in clockwise direction as viewed from arrow angle.

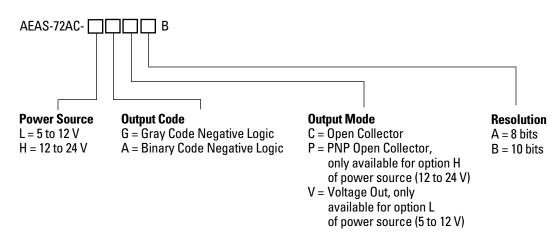
The example signals shown are gray code output.



Electrical Connections

Color of Lead Wire	Description
Red	Power Source
Black	0 V Common
Brown	Signal 2 ⁰
Orange	Signal 2 ¹
Yellow	Signal 2 ²
Green	Signal 2 ³
Blue	Signal 2 ⁴
Purple	Signal 2 ⁵
Gray	Signal 2 ⁶
White	Signal 2 ⁷
Pink	Signal 2 ⁸ Only available for 1024 split type
Sky Blue	Signal 29 Only available for 1024 split type
Shielding Braid	FG

Ordering Information



Part Numbers Currently Available:

AEAS-72AC-HACAB

AEAS-72AC-HACBB

AEAS-72AC-HGCAB

AEAS-72AC-HGCBB

AEAS-72AC-HGPAB

AEAS-72AC-HGPBB

AEAS-72AC-LACAB

AEAS-72AC-LACBB

AEAS-72AC-LAVAB

AEAS-72AC-LAVBB

AEAS-72AC-LGCAB

AEAS-72AC-LGCBB

AEAS-72AC-LGVAB

AEAS-72AC-LGVBB

Note: Please contact your local Agilent sales representative for other options.

www.agilent.com/semiconductors

For product information and a complete list of distributors, please go to our web site.

For technical assistance call:

Americas/Canada: +1 (800) 235-0312 or

(408) 654-8675

Europe: +49 (0) 6441 92460 China: 10800 650 0017 Hong Kong: (+65) 6271 2451

India, Australia, New Zealand: (+65) 6271 2394 Japan: (+81 3) 3335-8152(Domestic/International), or 0120-61-1280(Domestic Only)

Korea: (+65) 6271 2194

Malaysia, Singapore: (+65) 6271 2054

Taiwan: (+65) 6271 2654

Data subject to change.
Copyright © 2003 Agilent Technologies, Inc.
Obsoletes 5988-8181EN
February 10, 2003
5988-8670EN

